

Fleet Manager is a digital tool that gathers all data of medium and large company fleets in one safe place.

Fleet Manager tracks vehicles, detects location in realtime and controls deadlines, income, expenses, fuel and maintenance costs, mileage traveled and much more.

Furthermore, Fleet Manager helps you to better organize employees and coworkers' outings and to import and export all the documentation necessary for the management of the company fleet and service cars.



REDUCTION IN FUEL COSTS



INCREASE IN EMPLOYEE PRODUCTIVITY



REDUCTION IN COMPANY VEHICLES INFRINGEMENTS



FLEXIBILITY



COORDINATION & TIME OPTIMIZATION



INFO STORAGE

EFFICIENT & Statt REDUCING THE ENERGY COSTS of YOUR REEL RECHT WOW ENVIRONMENT FRIENDLY

START SAVING NOW

GUESS WHAT?

A 10% reduction in fuel costs can result in an increase in profit of 31%.

With narrow profit margins, this 10% savings can mean the difference between a profitable business and losses in the income statement. (Source: IDAE - Instituto para la Diversificación y Ahorro de la Energía – Madrid)

YOUR POTENTIAL SAVINGS

Control of fuel consumption & driving styles +30% fuel savings

Check of prolonged parking times with the engine running +15% fuel savings

KPI FLEET MANAGER

CO2 EMISSIONS

Optimizing the company fleet management through accurate route planning, appropriate use of available vehicles, control of driving style and stops results in fuel savings and a reduction of 30% in CO2 emissions.




E-MAIL EXCHANGE

Fleet Manager significantly streamlines daily email exchange and internal communication to manage the company fleet.

Each manager or employee can access the software to request a car and the fleet manager will start the organizational flow quickly, having real-time control of a graphic timeline of the cars available in a given time range.

Thus, the average time saved in e-mail exchange on a daily basis is about 13 hours.



RESTORES AVERAGE

Restore is every intervention in the repair shop for ordinary maintenance and for the repair of damages.

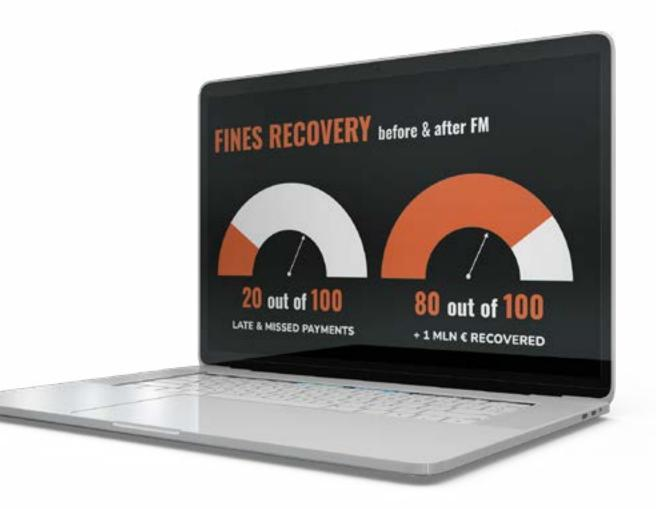
Optimal fleet management leads to a reduction in the number of restores and the relative expenditure item.

Fleet Manager has decreased the average restore of 12%.



FINES RECOVERY

By integrating a fines payment system in Fleet Manager and subsequent debt collection from those responsible for the infringements, the debt collection percentage has significantly increased, recording a return of the expenses of over 1 million euros in favor of the company.



NUMBERS & REFERENCES

Fleet Manager has been adopted and is currently used with satisfaction by one of the greatest Italian car maufacturer and two well-known carmakers in Germany.



CARMAKER 2

GERMANY

2004 year of adoption

1000 cars

+ 40% vehicles optimization



READ Case Study

Car Maker 2

2016

CARMAKER 3

GERMANY

2012 year of adoption

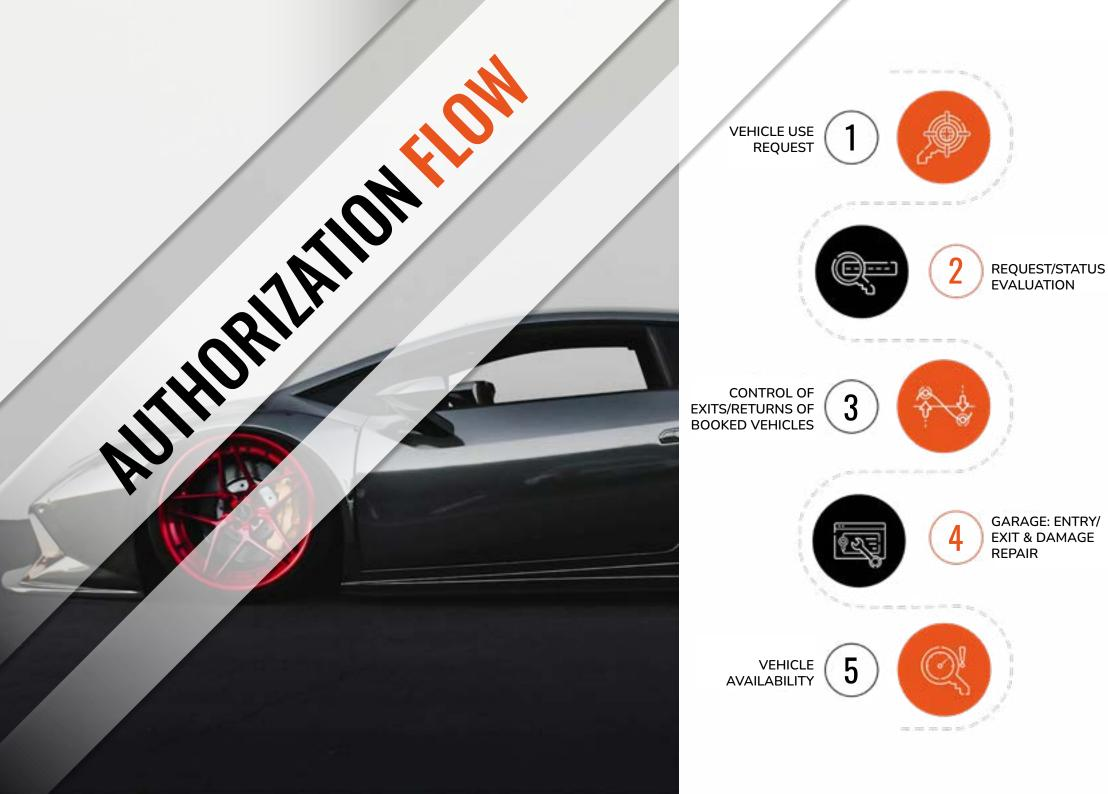
900 cars

+ 42% vehicles optimization











VEHICLE MASTER DATA



Customizable fields related to usage status, vehicle status, registration, optionals list and more.

DOCUMENTS

FM



License plate, insurance, tax stamp, coupon, notes and more in constant communication with the schedule.

REQUEST



Start of authorization flow with technical time setting for booking and logistics. Authorization steps' approval with push signaling.

PLANNING



All information on the requests and outputs of each vehicle in an intuitive graphical timeline that can be filtered by time period.



MODEL AVAILABILITY



Intuitive and immediate timeline of car model availability over time. Sort of virtual garage filterable by time period.

RESTORATION

FM



Fault reporting and repair of the vehicle. Maintenance of the history of the workshop's entries/exits of each vehicle.

DEADLINE



List of deadlines in order of urgency, filterable by time and document type. Upload of attachments (receipts, insurance documents, etc.)

REPORTING



Export feedback reports on actual fleet operations. Instant ghaphic visualization from dashboard.

Management of rental and leasing contracts

Vehicle delivery/return dates

ŝ

Fuel card integration & km covered

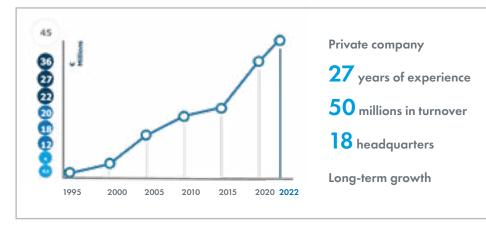
Insurance, car tax and expense management

50



IN NUMBERS

COMPANY



GLOBAL NETWORK



SUPPLY CHAIN

#6	WIDE OFFER suite	98
60K	NETWORK connected companies	custon
350	BUSINESS million transactions/year	custon

CLIENTS

8.5% omer loyalty

Δ mer satisfaction

INDUSTRIES

LUXURY & FASHION RETAIL **FOOD & BEVERAGE ELECTRONICS** MANUFACTORING **CHEMICAL & PHARMA** 5 **OUT** AB(







BRA MILANO ROMA TORINO PADOVA AMSTERDAM PARIS ISTANBUL BARCELONA



Name Surname Professional role

mobile +39 345 524864 office +39 0172 476301 name.surname@tesisquare.com www.tesisquare.com





<peritus>

DIGITAL SOLUTIONS

Image: State of the s

www.ptqs.it info@ptqs.it